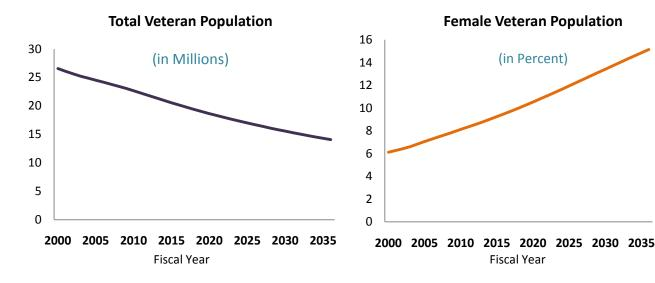
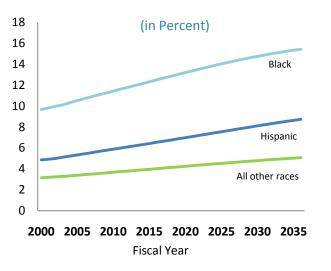
Veteran Population Projections: FY2000 to FY2036



Minority Veteran Population

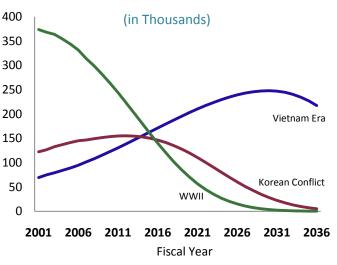


Note: Categories are mutually exclusive. 'Black 'and 'All other races' are not Hispanic.

'All other races' includes American Indian/Alaska Native, Asian, Pacific Islander, and Other.

Source: Department of Veterans Affairs, Office of the Actuary, Veteran Population Projections Model (VetPop), 2007 tables 5L and 8D.

Veteran Deaths



Note: Veterans who served in multiple periods are shown in the most recent period in which they served.

Prepared October 2010



NCVAS National Center for Veterans Analysis and Statistics